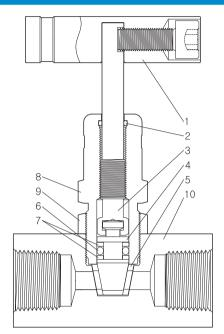


V96 Series Rising Stem Plug Valves

Pressure Ratings up to 6,000 psig (413 bar)

Features



- Bi-directional flow control.
- Straight-through orifice hence roddable for easy cleaning.
- Acetal seat standard, optional PEEK and PFA.
- Non-rotating Stem Tip for positive sealing and maximum soft seat life.
- Internal bonnet O-ring protects threads from external contamination.
- Isolated threads located above bonnet O-ring prevents media contamination and thread lubricant washout.

Materials of Construction

Component	Grade/ASTM Specification				
1. Handle, Set screw	SS316 / A276				
2. Bonnet O-ring	FKM O-ring				
3. Stem Shank	SS316 / A276 or A479				
4. Stem Tip	555107 A270 0I A479				
5. Seat	Acetal/D4181, optional PEEK, PFA				
6. Stem tip O-ring	FKM O-ring				
7. Backup rings (2)	PTFE/D1710				
8. Bonnet	SS316/A276				
9. Locking nut	55510/A270				
10. Body	SS316/A276 or A479				
Wetted components are li	sted in blue.				

wetted components are listed in blue.

Lubrication : Fluorocarbon base on threads, silicone base on soft parts

Technical Information

Pressure-Temperature

Ratings are based on standard stem tip of FKM O-ring and PTFE backup rings.

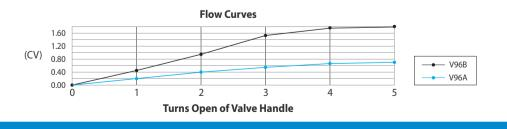
bouy Material		33310				
Seat	Acetal	PEEK	PFA			
Temperature °F (°C)	Working Pressure, psig (bar)					
-20 to 100 (-28 to 37)	6,000 (413)	6,000 (413)	750 (51.6)			
200 (93)	2,650 (182)	3,000 (206)	625 (43.0)			
250 (121)	1,000 (68.9)	1,600 (110)	450 (31.0)			
300 (148)	-	1,300 (89.5)	300 (20.6)			
350 (176)	-	1,200 (82.6)	200 (13.7)			
400 (204)	-	1,000 (68.9)	100 (6.8)			
		.,,	,			

Temperature Range Optional O-ring materials

O-ring Material	Designator	Temperature Range °F (°C)
Buna C	BC	-65 to 250 (-53 to 121)
Buna N	BN	-20 to 250 (-28 to 121)
EPDM	EP	-20 to 250 (-28 to 121)
Kalrez	KZ	-20 to 400 (-28 to 204)

Valve with Acetal seat : For water and steam application, standard valve with Acetal seat is not recommended for application of greater than 200 $^\circ$ F (93 $^\circ$ C) temperature.

Flow Coefficiency at 100° F (37 °C)

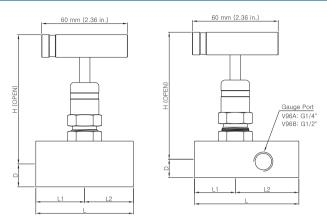


Testing

Every valve is factory tested with the nitrogen gas @ 1,000 psig (68 bar) for leakage at the seat to a maximum allowable leak rate of 0.1 SCCM. Stem seals are tested to a requirement of no detectable leakage using a liquid leak detector.



IDK-LOK[°] Rising Stem Plug Valves





Ordering information and Dimensions

Basic Ordering Number		End Connections		Orifice	Cv	Dimensions, mm(in.)				
		Inlet	Outlet	mm(in.)	CV	L	L1	L2	D	Н
	F-4N	1/4 in. F	emale NPT	4.8 (0.187)	0.63	56.9 (2.24)	28.4 (1.12)	28.4 (1.12)	12.7	95.8 (3.77)
V96A-	MF-4N	1/4 in. Male NPT	1/4 in. Female NPT			73.4 (2.90)	45.2 (1.78)			
	MF-8N4N	1/2 in. Male NPT	1/4 in. Female NPT			76.5 (3.01)	48.0 (1.89)			
V96A-G4*-	F-4N	1/4 in. F	emale NPT	(0.187)	72.9 (2.87)	28.4 (1.12)	44.4	(0.5)	(3.77)	
V90A-04*-	MF-8N4N	1/2 in. Male NPT	1/4 in. Female NPT		124 (4.87)	79.2 (3.12)	(1.75)			
	F-8N	1/2 in. F	emale NPT			67.6 (2.66)	33.8 (1.33)	33.8		97.3
	MF-8N	1/2 in. Male NPT	1/2 in. Female NPT	6.4	1.8	88.6(3.49)	54.9 (2.16)	(1.33)	16.0	
	MF-12N8N	3/4 in. Male NPT	1/2 in. Female NPT							
	F-8N	1/2 in. Female NPT		(0.25)	1.0	90.9 (3.58)	33.8 (1.33)	57.2	(0.63)	(3.83)
V96B-G8*-	MF-8N	1/2 in. Male NPT	1/2 in. Female NPT	-		142 (5.58)	84.6 (3.33)	(2.25)		
	MF-12N8N	3/4 in. Male NPT	1/2 in. Female NPT							

All dimensions shown are for reference only and are subject to change.

• V96A-G4* gauge port: 1/4 in. Female NPT, V96B-G8*: 1/2 in. Female NPT.

• Gauge port valves with pipe insulation extended body of 2.0 in. (50 mm) are listed in blue.



Panel Mounting option

Panel hole drill size 25/32 in. (19.8 mm), max. panel thickness 1/2 in. (12.7 mm). To order, add - **PM** as a suffix to the valve ordering number. Example: V96A-F-4N-**PM**

Sour Gas Service option

Materials are selected in accordance with NACE standards. To order, add - **SG** as a suffix to the ordering number. Example: V96A-F-4N-**SG**

How to order

Select desired valve basic ordering number, and applicable options from designators listed below.

Example: V96A-F-4N

- PK	-EP		-PM	- SG	- S	
Seat Designator	Stem tip O-ring I	Designator	Panel mounting Designator	Sour Gas Designator	Body Material Designator	
Nil : Acetal PK : PEEK	Nil: FKM O-ring E	P : EPDM	PM : Panel Mounting	SG : Sour Gas	S :SS316	
PA : Teflon PFA	KZ:Kalrez E	BC : Buna C				
	BN : Buna N					

We reserve the right to change specifications stated in this catalog for our continuing program of improvement.

Safe Valve Selection

The selection of a valve for any application or system design must be considered to ensure safe performance. Valve function, valve rating, material compatibility, proper installation, operation and maintenance remain the sole responsibility of the system designer and the user. DK-Lok accepts no liability for any improper selection, installation, operation or maintenance.

DK-LOK® USA

= 3350 SpringHill Ave., Mobile, AL 36607 = T: (251) 472-9580 = F: (251) 450-0962 = Toll Free: (800) 328-5803

www.dklokusa.com

V96 Series